

2016-17 ANNUAL REPORT

#### THANKS FROM FFWS RECIPIENTS:

"Thank you so much for helping me achieve my professional dreams. I feel so blessed to have had this wonderful opportunity with FFWS."

~ Rya

"When I was starting at UWM I was about \$5,000 short on tuition. When I was notified that I would be receiving grant money from FFWS words cannot describe how thankful I felt." ~ Mercedes

"Thank you for all your support, thank you for your encouragement, thank you for believing in me."

~ Nhou

"My college experience was positive because I was able to be involved in so many firsttime opportunities and it was because I didn't have to worry about how I was going to pay for tuition."

~ Rachael

"I will be forever appreciative of this organization and influenced to give back to others, like you have done for me."



The Fund For Wisconsin Scholars provides need-based grants to graduates of Wisconsin public high schools attending Wisconsin public colleges.

A private, not-for-profit charitable foundation established in 2007 by a founding gift from John P. and Tashia F. Morgridge, we aim to:

reduce the financial barriers to college

lighten the debt incurred by college

improve the frequency of degree completion

ensure the opportunity for generations of young people to further their education

# A Message from the Executive Director

Welcome to the annual report of the Fund For Wisconsin Scholars for the fiscal year ending June 30, 2017. Our commitment remains to help ensure that higher education is more accessible and affordable to the young citizens of Wisconsin by providing need based grants to recent graduates of Wisconsin public high schools attending Wisconsin public colleges. Since inception nine years ago, 17,167 Wisconsin High School graduates have received at least one semester of financial support from the Fund For Wisconsin Scholars, either as a grant or a stipend, many have received 10 semesters of financial support.

One of the original intents of John and Tashia Morgridge and the FFWS board was to increase the number of adults in Wisconsin with college credentials, especially baccalaureate degrees, but also associate degrees. To help reach this goal, each year a new cohort of 500 students from Wisconsin Public High School graduates is randomly selected, who are in their 1st year at one of UW's four year universities to receive the FFWS grant. Beginning with the 2017-18 academic year we will also provide approximately 200 new grants to a random selection of students who transfer to these institutions from a UW College or WTCS school and meet all of the other FFWS criteria. These students can continue to receive the FFWS grant each semester until they complete their baccalaureate degree, if they continue to meet the FFWS criteria.

The mentoring program piloted last year in three universities will be expanded to 10 universities in the 2017–18 school year. The intent of the mentorship program is to support first year and transfer students so that they continue in college and complete a credential.

We are grateful for the support the FFWS continues to receive from the Wisconsin Higher Education Aids Board, the UW and WTCS financial aid officers and other staff of the University of Wisconsin System and the Wisconsin Technical College System. Using existing guality systems eliminates duplication and additional work by both college staff and families.

We meet with many of the students and they consistently remind us of their joy for learning, their enthusiasm for the future and their appreciation for the support that they receive both financially and emotionally from family and friends. It is a



privilege to also support them.

Thank you for reading this report and caring about the future of the young people of Wisconsin.

Mary H. Suchandren


Marv W. Gulbrandsen Executive Director, Fund For Wisconsin Scholars



## FFWS GIFTS 2016-2017

#### \$8,618,618

#### **FFWS Grants**





## UNIVERSITY OF WISCONSIN SYSTEM RECIPIENTS

There were students at all thirteen UW Four Year Universities and students at all thirteen UW Two Year Colleges who received a first year FFWS grant. In addition to the new FFWS grant awards at each campus, FFWS provides ongoing grants to eligible, continuing recipients and stipend money for distribution by the Financial Aid Officers to qualified students. Students can receive grants for up to ten semesters, if eligibility is maintained.

School	16-17 New Grant Recipients	Total Grant Recipients	Total 2016-17 Grants & Stipends
UW Colleges	175	293	\$557,300
UW Eau Claire	51	171	\$693,099
UW Green Bay	27	92	\$379,666
UW La Crosse	42	155	\$627,836
UW Madison	29	148	\$659,314
UW Milwaukee	80	310	\$1,361,345
UW Oshkosh	29	169	\$706,044
UW Parkside	25	78	\$335,089
UW Platteville	30	109	\$447,580
UW River Falls	23	77	\$315,036
UW Stevens Point	64	214	\$868,669
UW Stout	31	103	\$436,608
UW Superior	7	22	\$99,537
UW Whitewater	40	168	\$701,912
TOTAL	653	2,109	\$8,189,034

### FFWS GRANT RECIPIENTS AT UW CAMPUSES



UW Two Year Campus: 293 UW Four Year Campus: 1816

## WISCONSIN TECHNICAL COLLEGE SYSTEM RECIPIENTS

FFWS provides ongoing grants to eligible, continuing recipients and stipend money for distribution by the Financial Aid Officers to qualified students at WTCS campuses. Students can receive grants for up to ten semesters, if eligibility is maintained.

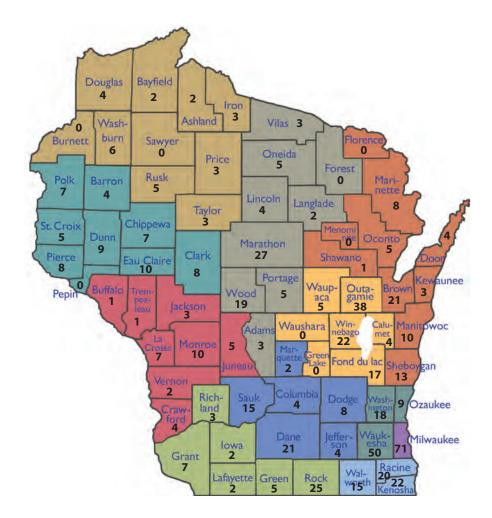
School	Total Grant Recipients	Total 2016-17 Grants & Stipends
Blackhawk	3	\$15,096
Chippewa Valley	21	\$49,118
Fox Valley	16	\$47,154
Gateway	5	\$34,108
Lakeshore	8	\$17,313
Madison Area	34	\$82,291
Mid-State	2	\$10,901
Milwaukee Area	0	0
Moraine Park	2	\$14,071
Nicolet Area	0	\$18,268
Northcentral	4	\$20,229
Northeast WI	10	\$33,038
Southwest WI	6	\$13,947
Waukesha County	0	\$4,855
Western	20	\$41,111
WI Indianhead	11	\$28,083
TOTAL	152	\$429,583

## FFWS GRANT RECIPIENTS AT WTCS DISTRICTS



#### **Total WTCS grant recipients: 152**

### WISCONSIN COUNTIES AND ECONOMIC REGIONS



8

## **New FFWS GRANT RECIPIENTS**

775 students with financial need were randomly selected to receive a grant from FFWS—200 UW College students, and 575 UW comprehensive University students. 653 new students responded to the invitation and received the grant first semester 2016–2017.

Refer to the map on the opposite page to see the county breakdown of new recipients by the high school from which they graduated.

## **ECONOMIC REGIONS**

The Wisconsin Department of Workforce Development identifies 11 Workforce Development Areas. The Office of Economic Advisors publishes reports that compile information from multiple resources to analyze local economic conditions in these areas. The amount of FFWS grant and stipend dollars to each area is shown on the chart below.

Please refer to the colored areas of the map on the opposite page and the chart below to see the economic region breakdown.

Economic Region	2016-17 Grants & Stipends
Bay Area	\$485,917
Fox Valley	\$902,269
Milwaukee	\$1,361,345
North Central	\$1,032,067
Northwest	\$155,020
Southeast	\$1,071,109
South Central	\$766,105
Southwest	\$562,523
West Central	\$1,493,861
Western	\$668,947
WOW	\$119,455
TOTAL	\$8,618,618

*"When we travel around the state and visit the various campuses, we are inspired by the* 



# enthusiasm of the students and by their determination to stay in school and to graduate."

~ Tashia & John Morgridge



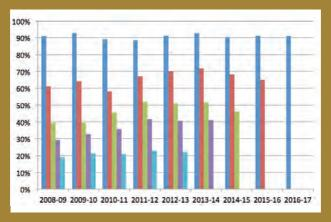
### **RETENTION RATES BY SECTOR**

FFWS recipients may receive a FFWS grant for up to ten semesters, if they continue to meet the eligibility criteria. One of the criteria is that they must maintain continuous, full time enrollment in a WTCS or UW College or University.

The retention rates illustrate the percentage of students who are continuously enrolled full time and continuously receiving the FFWS grant. The retention rates from 1st to 2nd semesters remain above 90% for all sectors and in all nine cohorts. 4-year college student persistence from the 1st year to the 3rd year remains above 60% and above 50% to the 4th year. 44% of the 2012–13 FFWS cohort attending UW comprehensive universities graduated within five years.



#### **RETENTION RATES BY SECTOR**



Total retention from first year

#### UW Four year retention from 1st year



- 1st yr to 5th yr

100% 90% 80%

70%

60%

50%

40%

30%

20%

10%

0%

2008

- 1st yr to 3rd yr

1st yr to 2nd yr





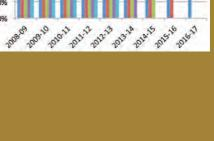
1st sem to 2nd sem

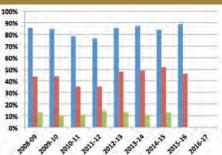


UW Colleges retention from 1st year

8 100-10 1010-1 1012-1 1012-1 2013-1 1014-1 1015-15

2016-17

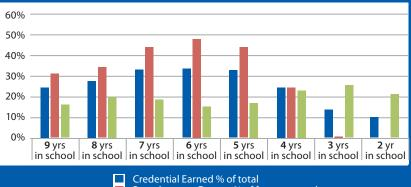




#### WTSC retention from 1st year

### **CREDENTIALS EARNED AS OF AUGUST 2017**

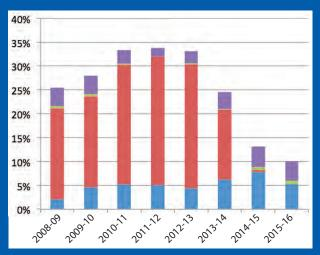
by FFWS recipients who were continuously enrolled full time until graduation and continuously receiving the FFWS grant.



#### **Credentials Earned, by Sector**

Baccalaureate Degree % of four year students AD, Diploma, Certificate % of two year students

#### Credentials as a Percent of Total Number in Cohort, Earned as of August 2017



Diploma % of total
Certificate % of total
Baccalaureate Degree % of total
Associate Degree % of total

#### ENDOWMENT

**The Fund For Wisconsin Scholars** was endowed by a generous gift of Cisco Systems Inc. common stock from John and Tashia Morgridge. The endowment has diversified the investment portfolio into other asset classes and investments so that returns are not dependent on the market fluctuations of a single stock.

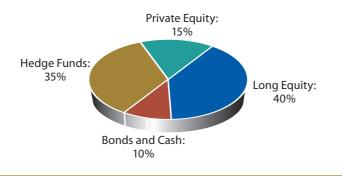
**The primary long-term objective** of the investment program is to manage the assets in a prudent and well-diversified manner to ensure sufficient resources to meet all funding requirements. In an effort to achieve the long-term objective, the Board has established asset allocation targets for the diversification of the portfolio.

**The Endowment has distributed** over \$64.7 million of grants and stipends to Wisconsin college students since its founding in March 2008. The value of the investment portfolio on June 30, 2017 was \$175.6 million.

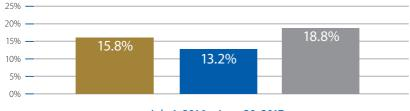
**For the fiscal year ended June 30, 2017** the portfolio returned +15.8% net of management fees, which compares favorably to +13.2% return for the portfolio's total benchmark. Over the same period, the Morgan Stanley index of global equity markets (MSCI All Country World Net) returned +18.8% and the Bloomberg Barclays Aggregate bond index returned -0.3%.

**From inception March 2008 to June 30, 2017** the portfolio has compounded at an annual rate of return of +6.8% net of management fees with significantly less volatility than the underlying global equity markets (9% vs. 17%). This compares to returns of +2.6% for the portfolio benchmark and +4.7% for the Morgan Stanley index of the global equity markets over the same time period.

#### FFWS Approved Long-Term Asset Allocation Targets

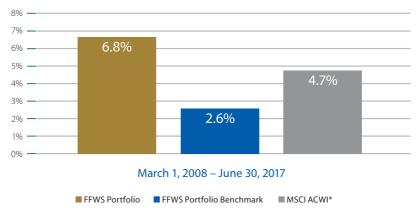


#### FFWS vs. Portfolio Benchmark & Global Equity Markets\* FISCAL YEAR 2017



July 1, 2016 - June 30, 2017

## FFWS vs. Portfolio Benchmark & Global Equity Markets\*



\*MSCI All Country World Index (Net): The MSCI All Country World Net Index is a free-float adjusted market capitalization weighted index that is designed to measure the equity market performance of developed and emerging markets. This index measures performance of the markets generated by both price appreciation and dividend income.



# Congratulations, Graduates!

## **FFWS 2017 BACCALAUREATE GRADUATES**

**UW-Eau Claire** Daniel Andersen Sandy Bautch Kelly Boyea **Emily Campbell Ryan Carpenter** Stefanie Cornell Zachary Czubakowski Sydney Garavalia Nathan Holtz Ashlev Humphrev Justin Karkula Adam Linssen Ted Marris Stanford Mitchell James Neu Allison Rumbuc Trevor Secraw Pavden Volbrecht Krista Von Feldt

UW-Green Bay Nickolas Bowersox Jeffery Chesebro Azucena Delgado Hailey Heimerl Rebecca Krizan Sarah Miller Parth Patel Taylor Perry Elizabeth Peterson Daniel Pfister Katie Prigge Sydney Schilcher Alexis Sell Nora Thurber Cody VonRuden

UW-La Crosse Amanda Allbaugh Nicholas Argall Annie Binner Gemma Blachowski Jazlvn Collins **Emma Fastlick** Jaron Frederick **Emily Hyland** James Joling Travis Judell **Anthony Korish** Anna Landgraf Kara Mever Rachael Micolichek Cassidy Mitchell Mathew Neuville Tairen Przybelski-Lisowski **Brianna Rosenow Ricki Smith** Samantha Trebtoske Jenevieve Van Order Tori Walsh Frederick Wang Tenzin Yangkyi Alexander Zoroufy

**UW-Madison** Nicole Armi **Katelvn Backhaus** Hannah Bourgault **Emma Conklin** Lvdia Dalton Amber Deltgen **Bridaet Driscoll Rachel Dver Nicole Fichline** Andres Fink Alexandra Folino Austin Grade Cecilia He Abner Jacobson Aria Kenarsary **Fleanor Kuban** Joseph Lara Marissa Loesel **Bevin Murphy** Laura Nelson **Gwynna Norton** Jason Peck Nicole Perrett Leanza Rakowski Amanda Samuel Fric Schoohs Josephine Shabbit **Meaghan Shepherd** DeVoll Jessica Shissler Joshua Smentek Hannah Solveson Joshua Stockwell

Janna Swearingen Erica Tisdale Abbigail Wehrhahn Jessica Wigand Aubrie Zellner

UW-Milwaukee Nicholas Alberti Colton Boeckman Aleksandr Butovskiv Samantha Cook Cody Crotty Jenna Dishman Kearstin Estrada Lauren Grotjahn Stephanie Harleston Mercedes Hernandez **Aaron Hopefl** Poliana Janko Alex Kadulski Janet Kim Niah Lessard Jennifer Martin Kellev McCarthv **Ronald Neal Rick Nauven** Ariana Nicholas Grant Noltner Abby Obando Gonzalez Kavla Olson Kallie Rank Syeda Rashid Alexander Reddy

Maria Restrepo Kathleen Richards Alexan Sachse Kodi Schopper Evan Schultz Amber Tanski Rheanne Tibbits Aleksandra Topolovac Xue Vang Brittni Vermiglio Rachel Wisniewski Pahoua Yang

**UW-Oshkosh Rya Adler** Zoe Andraska Kassi Baker Autumn Bennett Noah Borchardt Kavla Brev **Gwendolyn** Dahlin Sawyer Fumelle Tina Groeschel Alec Hannum **Brooke Hansen** Samantha Kingery Nathan Krenz Chase Larson Alona Ragsdale Halev Ravenscraft Nicole Sarich Kacev Schoenberger Pachee Stern Mai Kou Thao Pachia Vang **Emily Wessing** David Wieczorek

Nicole Wolf Michael Wozniak Brittany Wuest Nhou Xiong

UW-Parkside Courtney Ackatz Katheryn Knoff Michael Konvalinka Megan Walters Jalina Wilhelmi

**UW-Platteville** Rebecca Brehm Nicholas Devroy Frin Geddes **Rachel Groth Danielle Hegemann** Eric Hoppe Logan Keena Kasandra Kozlik Ashlev Lamb Joseph Linder Daniel Molini Nicholas Pehler Jonathon Pollei Alex Thompson Marshall Trajkovski

UW-River Falls Justin Athorp Alexandria Dusell Destiny Dykes Paige Gurtner Nicole Hanninen Tara Hopfensperger Kordell Kaduce Valerie Kramer Kristopher Nelson Taylor Nyhus Patrick O'Connell Lindsey Rader Isabelle Steed

**UW-Stevens Point Dvlan Beversdorf Emily Breyer** Taran Brody **Bradlev Burton** Brianna Chipman **Kyle Cornelissen** Katherine Haen Pamela Hartwig Anna Janda Sierra Kellev Marcus Kubichek Dalton Larson Jarod Lueck Sarah Mauel Kody McHuah Alexandra Meidl Megan Mueller Haley Nowakowski Alexandra Rakowski Michael Rilev Connor Ruechel **Rvan Schmitz** Brett Stuckert Kavla Vertz Miles Voss


**UW-Stout** Benjamin Beyer Tiffany Dregney Benjamin Edelburg Kody Kollmansberger Sarah McInnis Brandon Schindler Llogan Schoultz

UW-Superior Joshua Letter

UW-Whitewater Kevin Acklev Ariel Alteraott Catharine Bernhagen **Kiandra Davis** Amber Delanev Lisa Figge **Flizabeth Franzke** Merrigan Gabel zhenyu gao Ashlev Heelein Deia Hoskin Tylor Katze Krista Lambeau l ane l uxem Cole Martalock-Kettle Hayley Morgan Victoria Radebaugh Jack Rademaker Havlee Rognholt Kathrvn Seibert Casandra Stalans Garrett Sterken Danielle Torgerson Haley VanKammen **Morgan Williams** Kaitlyn Williamson







#### Advice from past FFWS Grads:

"Come to college with an open mind on what you want to study, don't commit early if not sure."

"Treat every class as though it's your toughest."

"Study abroad and get involved."

"Set a goal; take small steps."

"Embrace college, it goes by so fast!"

"Keep up with school work and maintain eligibility."

"Take advantage of as many opportunities as you can."

"Pace your school work and always ask for help."

"Keep going – all the hard work will pay off."

"Stay motivated and dedicated."

"College is more what you do outside the classroom than in it."

"Get an internship or two."

"You can do it! It's worth it!"

## 2016-2017 By the Numbers

\$8,618,618 was distributed to UW and WTCS Colleges and Universities for FFWS grants and stipends.

3,017 students across Wisconsin received either a FFWS grant or stipend during the 2016-2017 academic year.



16 WTCS districts received \$429,584 to distribute FFWS grants and stipends to students.

13 UW two year colleges received \$557,300 to distribute FFWS grants and stipends to students.



13 UW four year colleges received \$7,609,185 to distribute FFWS grants and stipends to students.



Over \$64 million has been distributed to UW and WTCS students over the last eight academic years.



271 students from the 2010-2011 cohort of 811 students continuously received the FFWS grant and earned a credential within five years, 204 earned baccalaureate degrees.



285 students from the 2011-2012 cohort of 842 students continuously received the FFWS grant and earned a credential within five years, 226 earned baccalaureate degrees.



P.O. Box 5506 • Madison, WI 53705-0506 • P: 608.238.2400 • www.ffws.org

EXPANDING OUR STATE OF MINDS